# 15 – Guitar Worship - 15

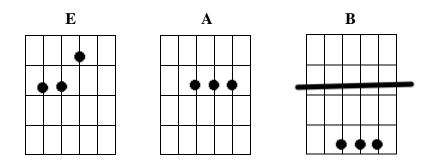
Lesson 15 – We will learn a few chord extensions to the chords of E and A.

• Listen to the song: 'Jesus I need to know True Love' on the website. That will be your next song to play.

## THE KEY OF E

### JESUS I NEED TO KNOW TRUE LOVE

Ε Α Ε B Jesus I need to know True Love, deeper than the love found on earth Ε E Α B E Α Take me into Your Kings Chambers, Cause my love to mature 2x E Let me know the Kisses of Your Mouth, let me feel Your warm Embrace Е Let me smell the Fragrance of Your Touch, let me see Your lovely Face Α Е Take me away with You, even so Lord Come Α E I love You Lord, yes I love You more than life 2x more Е В Е My heart and my flesh yearn for You Lord, to love You is all I can do Е Α Ε Α B Ε You have become my sole passion, Cause my love to be true



# 15 – Guitar Worship - 15

• You noticed that in the first 2 lines of the chorus we only used the chord of E.

Ε

Let me know the Kisses of Your Mouth, let me feel Your warm **Embrace** E

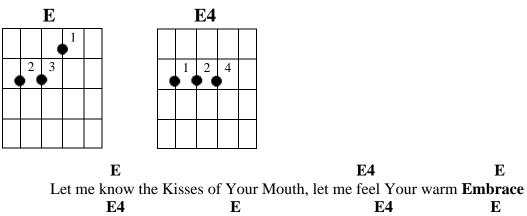
Let me smell the Fragrance of Your Touch, let me see Your Lovely Face To make it sound more interesting we are going to work with the chord of E.

• Normally a chord is build up from the 1, 3, 5 tone of their scale, (see Keywords '<u>SCALES</u>' and '<u>CHORDS</u>').

For the chord E4 we use the 4<sup>th</sup> tone of the scale of E instead of the 3<sup>rd</sup>.

E chord:	e	f#	g#	a	b	c#	d#	e	E4 chord:	e	f#	g#	a	b	c#	d#	<mark>e</mark> .
	1	2	<mark>3</mark>	4	<mark>5</mark>	6	7	1		1	2	3	<mark>4</mark>	<mark>5</mark>	6	7	<mark>1</mark>

• As you can see in below picture of the E chord, the tone in the first space on the G string (g#) moves 1 space up and we no longer play the tone g#, but the tone a. (See Keywords '<u>NOTES ON THE GUITAR</u>').

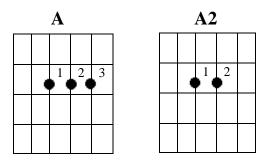


Let me smell the Fragrance of Your Touch, let me see Your lovely Face

- Sing and strum the chorus with the added E4 and you will hear it.
- The same method we can apply to the A chord. In this case we use the A2 chord. The normal A chord is build up from 1, 3, 5 (a,c#,e), but now we use 2 instead of 3 In the chord of A2, the second note is b: A chord: **a b c# d e f# g# a** A2 chord: **a b** c# d# **e** f# g# **a**.

12345671

• The second string is the B string. When we let go of our third finger, we hear the bare string, the B. Now we have the A2 chord.



12345671

## 15 – Guitar Worship - 15

• Remember to strum the chords precisely at the words above where they show.

Now let's sing and play this same song again with the extra chords of E4 and A2!

### THE KEY OF E

#### JESUS I NEED TO KNOW TRUE LOVE

Ε A A2 Ε E4 E B deeper than the love found on earth Jesus I need to know True Love, E4 A A2 Ε A A2 Ε B **E E4 E E4** Take me into Your Kings Chambers, Cause my love to mature 2x **E4** Е Е Let me know the Kisses of Your Mouth, let me feel Your warm Embrace **E4** Ε **E4** E Let me smell the Fragrance of Your Touch, let me see Your lovely Face Α **E E4 E E4** A2 Α Take me away with You, even so Lord Come A2 **E E4 E E4** Α Α I love You Lord, yes I love You more than life 2x more В Ε A2 Ε **E4** Α Ε My heart and my flesh yearn for You Lord, to love You is all I can do A2 **E E4** A A2 **E E4 E E4** Ε Α B You have become my sole passion, Cause my love to be true

