15 – Guitar Worship - 15

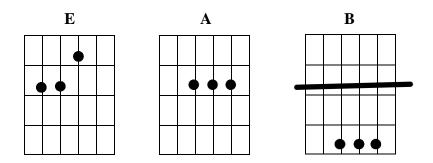
 $\boldsymbol{Lesson~15}-We~will~learn~a~few~chord~extensions~to~the~chords~of~E~and~A.$

• Listen to the song: 'Jesus I need to know True Love' on the website. That will be your next song to play.

THE KEY OF E

JESUS I NEED TO KNOW TRUE LOVE

${f E}$	A	E			В	
Jesus I need to know True Love, deeper than the love found on earth						
${f E}$	\mathbf{A}	${f E}$	\mathbf{A}	В	${f E}$	
Take m	e into Your I	Kings Chamb	ers, Cause 1	ny love to	mature 2x	(
		E				
Let me know the Kisses of Your Mouth, let me feel Your warm Embrace						
${f E}$						
Let me smell the Fragrance of Your Touch, let me see Your lovely Face						
${f A}$			${f E}$			
Take me away with You, even so Lord Come						
\mathbf{A}			${f E}$			
I love You Lord, yes I love You more than life 2x more						
\mathbf{E}	\mathbf{A}		E			В
My heart and my flesh yearn for You Lord, to love You is all I can do						
${f E}$	\mathbf{A}	${f E}$	\mathbf{A}	В	${f E}$	
You hav	ve become m	y sole passio	n, Cause m	y love to	be true	



15 – Guitar Worship - 15

• You noticed that in the first 2 lines of the chorus we only used the chord of E.

E

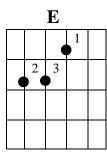
Let me know the Kisses of Your Mouth, let me feel Your warm **Embrace E**

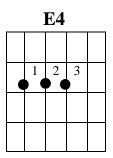
Let me smell the Fragrance of Your Touch, let me see Your Lovely Face

To make it sound more interesting we are going to work with the chord of E.

We will add the fourth tone to the E chord which is a (a is not a chord or a key, it is just the fourth tone of the E chord):
e f# g# a b c# d# e.
1 2 3 4 5 6 7 1

As you can see in below picture, the finger in the first space on the G string (g#) moves 1 space up and we no longer play the tone g#, but the tone a.





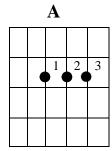
Let me smell the Fragrance of Your Touch, let me see Your lovely Face

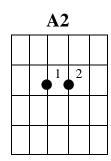
- Sing and strum the chorus with the added E4 and you will hear it.
- The same method we can apply to the A chord. In this case we use the A2 chord.

In the chord of A2, the second note is b:

a b c# d# e f# g# a,
1 2 3 4 5 6 7 1

• The second string is the B string. When we let go of our third finger, we hear the bare string that sounds like a b. Now we have the A2 chord.





• Remember to strum the chords precisely at the words above where they show.

15 – Guitar Worship - 15

Now let's sing and play this same song again with the extra chords of E4 and A2!

THE KEY OF E

JESUS I NEED TO KNOW TRUE LOVE

A A2 \mathbf{E} **E4 E** \mathbf{E} Jesus I need to know True Love, deeper than the love found on earth E4 A A2 \mathbf{E} **E E4 E E4** Take me into Your Kings Chambers, Cause my love to mature 2x Let me know the Kisses of Your Mouth, let me feel Your warm Embrace **E4** Let me smell the Fragrance of Your Touch, let me see Your lovely Face E E4 E E4 Take me away with You, even so Lord Come **A2 E E4 E E4** I love You Lord, yes I love You more than life 2x more **A2** $\mathbf{E4}$ My heart and my flesh yearn for You Lord, to love You is all I can do **A2 E E4 A A2** В **E E4 E E4** You have become my sole passion, Cause my love to be true

